UNITED STATES SECURITIES AND EXCHANGE COMMISSION Washington, D.C. 20549

FORM 10-0

Quarterly report pursuant to Section 13 or 15(d) of the Securities Exchange Act of 1934

for the quarterly period ended March 31, 2018

Transition report pursuant to Section 13 or 15(d) of the Securities Exchange Act of 1934

> for the transition period from to Commission file number: 001-32356

SPDR[®] GOLD TRUST SPONSORED BY WORLD GOLD TRUST SERVICES, LLC

(Exact Name of Registrant as Specified in Its Charter)

New York (State or Other Jurisdiction of Incorporation or Organization)

81-6124035 (I.R.S. Employer **Identification No.)**

c/o World Gold Trust Services, LLC 685 Third Ave. 27th Floor New York, New York 10017 (Address of Principal Executive Offices) (212) 317-3800

(Registrant's Telephone Number, Including Area Code)

Indicate by check mark whether the registrant: (1) has filed all reports required to be filed by Section 13 or 15(d) of the Securities Exchange Act of 1934 during the preceding 12 months (or for such shorter period that the registrant was required to file such reports), and (2) has been subject to such filing requirements for the past 90 days. Yes \times No

Indicate by check mark whether the registrant has submitted electronically and posted on its corporate Web site, if any, every Interactive Data File required to be submitted and posted pursuant to Rule 405 of Regulation S-T during the preceding 12 months (or for such shorter period that the registrant was required to submit and post such files). Yes 🛛 No 🗌

Indicate by check mark whether the registrant is a large accelerated filer, an accelerated filer, a non-accelerated filer, smaller reporting company or an emerging growth company. See the definitions of "large accelerated filer," "accelerated filer," "smaller reporting company," and "emerging growth company" in Rule 12b-2 of the Exchange Act. (Check one):

Large accelerated filer \times

Accelerated filer

Non-accelerated filer (Do not check if a smaller reporting company) Emerging growth company

Smaller reporting company

If an emerging growth company, indicate by check mark if the registrant has elected not to use the extended transition period for complying with any new or revised financial accounting standards provided pursuant to Section 13(a) of the Exchange Act.

Indicate by check mark whether the registrant is a shell company (as defined in Rule 12b-2 of the Exchange Act). Yes \square No \boxtimes

As of May 1, 2018, the Registrant had 293,900,000 Shares outstanding.

SPDR[®] GOLD TRUST INDEX

		Page
PART I - I	FINANCIAL INFORMATION	1
Item 1.	Financial Statements (unaudited)	1
	Statements of Financial Condition at March 31, 2018 (unaudited) and September 30, 2017	1
	Schedules of Investment at March 31, 2018 (unaudited) and September 30, 2017	2
	Unaudited Statements of Operations for the three and six months ended March 31, 2018 and	
	2017	3
	Unaudited Statements of Cash Flows for the three and six months ended March 31, 2018 and	
	2017	4
	Statements of Changes in Net Assets for the six months ended March 31, 2018 (unaudited) and	
	year ended September 30, 2017	5
	Notes to the Unaudited Financial Statements	6
Item 2.	Management's Discussion and Analysis of Financial Condition and Results of Operations	12
Item 3.	Quantitative and Qualitative Disclosures About Market Risk	15
Item 4.	Controls and Procedures	15
PART II -	OTHER INFORMATION	16
Item 1.	Legal Proceedings	16
Item 1A.	Risk Factors	16
Item 2.	Unregistered Sales of Equity Securities and Use of Proceeds	16
Item 3.	Defaults Upon Senior Securities	17
Item 4.	Mine Safety Disclosures	17
Item 5.	Other Information	17
Item 6.	Exhibits	17
SIGNATU	JRES	19

PART I—FINANCIAL INFORMATION:

Item 1. Financial Statements (Unaudited)

Statements of Financial Condition

at March 31, 2018 (unaudited) and September 30, 2017

(Amounts in 000's of US\$ except for share data)	Mar-31, 2018 (unaudited)	Sep-30, 2017
ASSETS		
Investment in Gold, at fair value (cost \$34,157,979 and \$34,720,945 at		
March 31, 2018 and September 30, 2017, respectively)	\$ 36,013,428	\$ 35,669,225
Total Assets	\$ 36,013,428	\$ 35,669,225
LIABILITIES		
Accounts payable to Sponsor	\$ 12,156	\$ 11,720
Total Liabilities	12,156	11,720
Net Assets	\$ 36,001,272	\$ 35,657,505
Shares issued and outstanding ⁽¹⁾	286,800,000	292,500,000
Net asset value per Share	\$ 125.53	\$ 121.91

(1) Authorized share capital is unlimited and the par value of the Shares is \$0.00.

Schedules of Investment

(Amounts in 000's except for percentages)

March 31, 2018 (unaudited)

	Ounces of gold	Cost	Fair Value	% of Net Assets
Investment in Gold	27,203.6	\$34,157,979	\$36,013,428	100.03%
Total Investments Liabilities in excess of other assets Net Assets		\$34,157,979	\$36,013,428 (12,156) \$36,001,272	100.03% (0.03)% 100.00%
September 30, 2017				
Investment in Gold	27,799.3	\$34,720,945	\$35,669,225	100.03%
Total Investments Liabilities in excess of other assets Net Assets		\$34,720,945	\$35,669,225 (11,720) \$35,657,505	100.03% (0.03)% 100.00%

Unaudited Statements of Operations

For the three and six months ended March 31, 2018 and 2017

(Amounts in 000's of US\$, except per share data)	Three Months Ended Mar-31, 2018	Three Months Ended Mar-31, 2017	Six Months Ended Mar-31, 2018	Six Months Ended Mar-31, 2017
EVDENCEC	(unaudited)	(unaudited)	(unaudited)	(unaudited)
EXPENSES Sponsor fees	\$ 35,233	\$ 31,847	\$ 70,221	\$ 67,765
Sponsor rees				
Total expenses	35,233	31,847	70,221	67,765
Net investment loss	(35,233)	(31,847)	(70,221)	(67,765)
Net realized and change in unrealized gain/(loss) on investment in gold				
Net realized gain/(loss) from investment in gold sold to pay expenses	1,918	(898)	2,508	(830)
Net realized gain/(loss) from gold distributed for the redemption of shares Net change in unrealized appreciation/(depreciation) on	148,686	(71,852)	187,077	(277,748)
investment in gold	591,410	2,317,536	907,169	(2,362,015)
Net realized and change in unrealized gain/(loss) on				
investment in gold	742,014	2,244,786	1,096,754	(2,640,593)
Net income/(loss)	\$706,781	\$2,212,939	\$1,026,533	\$(2,708,358)
Net income/(loss) per share	\$ 2.49	\$ 7.95	\$ 3.60	\$ (9.27)
Weighted average number of shares (in 000's)	283,379	278,457	284,909	292,177

Unaudited Statements of Cash Flows

For the three and six months ended March 31, 2018 and 2017

(Amounts in 000's of US\$)	Three Months Ended Mar-31, 2018 (unaudited)	Three Months Ended Mar-31, 2017 (unaudited)	Six Months Ended Mar-31, 2018 (unaudited)	Six Months Ended Mar-31, 2017 (unaudited)
INCREASE/DECREASE IN CASH FROM OPERATIONS:	(unuunteu)	(unuuncu)	(unuunicu)	(unuuncu)
Proceeds received from sales of gold Expenses paid	\$ 34,694 (34,694)	\$ 31,250 (31,250)	\$ 69,784 (69,784)	\$ 69,735 (69,735)
Increase/(Decrease) in cash resulting from operations Cash and cash equivalents at beginning of period		_	_	_
Cash and cash equivalents at end of period	<u> </u>	<u> </u>	<u> </u>	<u> </u>
SUPPLEMENTAL DISCLOSURE OF NON-CASH FINANCING ACTIVITIES: Value of gold received for creation of shares—net of gold receivable Value of gold distributed for redemption of shares—net	\$2,908,789	\$ 3,106,702	\$4,003,820	\$ 4,705,042
of gold payable	\$2,512,680	\$ 2,643,951	\$4,686,586	\$ 8,992,170
(Amounts in 000's of US\$)	Three Months Ended Mar-31, 2018 (unaudited)	Three Months Ended Mar-31, 2017 (unaudited)	Six Months Ended Mar-31, 2018 (unaudited)	Six Months Ended Mar-31, 2017 (unaudited)
RECONCILIATION OF NET INCOME/(LOSS) TO NET CASH PROVIDED BY OPERATING	Ended Mar-31, 2018	Ended Mar-31, 2017	Ended Mar-31, 2018	Ended Mar-31, 2017
RECONCILIATION OF NET INCOME/(LOSS) TO NET CASH PROVIDED BY OPERATING ACTIVITIES Net income/(loss)	Ended Mar-31, 2018	Ended Mar-31, 2017	Ended Mar-31, 2018	Ended Mar-31, 2017
RECONCILIATION OF NET INCOME/(LOSS) TO NET CASH PROVIDED BY OPERATING ACTIVITIES Net income/(loss)	Ended Mar-31, 2018 (unaudited)	Ended Mar-31, 2017 (unaudited)	Ended Mar-31, 2018 (unaudited)	Ended Mar-31, 2017 (unaudited)
RECONCILIATION OF NET INCOME/(LOSS) TO NET CASH PROVIDED BY OPERATING ACTIVITIES Net income/(loss) Adjustments to reconcile net income/(loss) to net cash provided by operating activities Proceeds from sales of gold to pay expenses Net realized (gain)/loss from investment in gold sold to pay expenses	Ended Mar-31, 2018 (unaudited) \$ 706,781	Ended Mar-31, 2017 (unaudited) \$ 2,212,939	Ended Mar-31, 2018 (unaudited) \$1,026,533	Ended Mar-31, 2017 (unaudited) \$(2,708,358)
RECONCILIATION OF NET INCOME/(LOSS) TO NET CASH PROVIDED BY OPERATING ACTIVITIES Net income/(loss) Adjustments to reconcile net income/(loss) to net cash provided by operating activities Proceeds from sales of gold to pay expenses Net realized (gain)/loss from investment in gold sold to pay expenses Net realized (gain)/loss from gold distributed for the redemption of shares	Ended Mar-31, 2018 (unaudited) \$ 706,781 34,694	Ended Mar-31, 2017 (unaudited) \$ 2,212,939 31,250	Ended Mar-31, 2018 (unaudited) \$1,026,533 69,784	Ended Mar-31, 2017 (unaudited) \$(2,708,358) 69,735
RECONCILIATION OF NET INCOME/(LOSS) TO NET CASH PROVIDED BY OPERATING ACTIVITIES Net income/(loss) Adjustments to reconcile net income/(loss) to net cash provided by operating activities Proceeds from sales of gold to pay expenses Net realized (gain)/loss from investment in gold sold to pay expenses Net realized (gain)/loss from gold distributed for the	Ended Mar-31, 2018 (unaudited) \$ 706,781 34,694 (1,918)	Ended Mar-31, 2017 (unaudited) \$ 2,212,939 31,250 898	Ended Mar-31, 2018 (unaudited) \$1,026,533 69,784 (2,508)	Ended Mar-31, 2017 (unaudited) \$(2,708,358) 69,735 830

Statements of Changes in Net Assets

For the six months ended March 31, 2018 (unaudited) and year ended September 30, 2017

(Amounts in 000's of US\$)	Six Months Ended Mar-31, 2018	Year Ended Sep-30, 2017
	(unaudited)	
Net Assets - Opening Balance	\$35,657,505	\$ 40,293,447
Creations	4,003,820	11,161,181
Redemptions	(4,686,586)	(13,903,151)
Net investment loss	(70,221)	(136,084)
Net realized gain/(loss) from investment in gold sold to pay expenses	2,508	252
Net realized gain/(loss) from gold distributed for the redemption of shares	187,077	(222,162)
Net change in unrealized appreciation/(depreciation) on investment in gold	907,169	(1,535,978)
Net Assets - Closing Balance	\$36,001,272	\$ 35,657,505

SPDR[®] GOLD TRUST

Notes to the Unaudited Financial Statements

1. Organization

The SPDR[®] Gold Trust (the "Trust") is an investment trust formed on November 12, 2004 ("Date of Inception") under New York law pursuant to a trust indenture (the "Trust Indenture"). The fiscal year end for the Trust is September 30th. The Trust holds gold and is expected from time to time to issue shares ("Shares") (in minimum denominations of 100,000 Shares, also referred to as "Baskets") in exchange for deposits of gold and to distribute gold in connection with redemption of Baskets. The investment objective of the Trust is for the Shares to reflect the performance of the price of gold bullion, less the Trust's expenses. World Gold Trust Services, LLC, or WGTS is the sponsor of the Trust, or Sponsor.

The Shares trade on the NYSE Arca, Inc. ("NYSE Arca") under the symbol "GLD", providing investors with an efficient means to obtain market exposure to the price of gold bullion. The Shares are also listed on the Hong Kong Exchanges and Clearing Limited, the Mexican Stock Exchange (*Bolsa Mexicana de Valores*), the Singapore Exchange Limited, and the Tokyo Stock Exchange.

BNY Mellon Asset Servicing, a division of The Bank of New York Mellon (the "Trustee") does not actively manage the gold held by the Trust. This means that the Trustee does not sell gold at times when its price is high, or acquire gold at low prices in the expectation of future price increases. It also means that the Trustee does not make use of any of the hedging techniques available to professional gold investors to attempt to reduce the risk of losses resulting from price decreases. Any losses sustained by the Trust will adversely affect the value of the Shares.

The statement of financial condition and schedule of investment at March 31, 2018, the statements of operations and of cash flows for the three and six months ended March 31, 2018 and 2017, and the statement of changes in net assets for the six months ended March 31, 2018 have been prepared on behalf of the Trust without audit. In the opinion of management of the Sponsor of the Trust, all adjustments (which include normal recurring adjustments) necessary to present fairly the financial position, results of operations and cash flows as of and for the three and six months ended March 31, 2018 and for all periods presented have been made.

These financial statements should be read in conjunction with the financial statements and notes thereto included in the Trust's Annual Report on Form 10-K for the fiscal year ended September 30, 2017. The results of operations for the three and six months ended March 31, 2018 are not necessarily indicative of the operating results for the full fiscal year.

2. Significant Accounting Policies

The preparation of financial statements in accordance with accounting principles generally accepted in the United States of America ("U.S. GAAP") requires those responsible for preparing financial statements to make estimates and assumptions that affect the reported amounts and disclosures. Actual results could differ from those estimates. The following is a summary of significant accounting policies followed by the Trust.

2.1. Basis of Accounting

The Trust is an investment company and, therefore, applies the specialized accounting and reporting guidance in Accounting Standards Codification Topic 946, Financial Services—Investment Companies.

2.2. Fair Value Measurement

FASB Accounting Standards Codification Topic 820, Fair Value Measurements and Disclosures, provides a single definition of fair value, a hierarchy for measuring fair value and expanded disclosures about fair value adjustments.

The Trust does not hold any derivative instruments, and its assets only consist of allocated gold bullion and, from time to time, (i) gold receivable, representing gold covered by contractually binding orders for the creation of Shares where the gold has not yet been transferred to the Trust's account and (ii) cash, which is used to pay expenses.

U.S. GAAP defines fair value as the price the Trust would receive to sell an asset or pay to transfer a liability in an orderly transaction between market participants at the measurement date. The Trust's policy is to value its investments at fair value.

Various inputs are used in determining the fair value of assets and liabilities. Inputs may be based on independent market data ("observable inputs") or they may be internally developed ("unobservable inputs"). These inputs are categorized into a disclosure hierarchy consisting of three broad levels for financial reporting purposes. The level of a value determined for an asset or liability within the fair value hierarchy is based on the lowest level of any input that is significant to the fair value measurement in its entirety. The three levels of the fair value hierarchy are as follows:

Level 1 – Unadjusted quoted prices in active markets for identical assets or liabilities;

Level 2 – Inputs other than quoted prices included within Level 1 that are observable for the asset or liability either directly or indirectly, including quoted prices for similar assets or liabilities in active markets, quoted prices for identical or similar assets or liabilities in markets that are not considered to be active, inputs other than quoted prices that are observable for the asset or liability and inputs that are derived principally from or corroborated by observable market data by correlation or other means; and

Level 3 – Inputs that are unobservable for the asset or liability, including the Trust's assumptions used in determining the fair value of investments.

The following table summarizes the Trust's investments at fair value:

(Amounts in 000's of US\$) March 31, 2018	Level 1	Level 2	Level 3
Investment in Gold	\$36,013,428	\$	\$
Total	\$36,013,428	<u>\$</u>	<u>\$</u>
(Amounts in 000's of US\$) September 30, 2017	Level 1	Level 2	Level 3
Investment in Gold	\$35,669,225	\$	\$
Total	\$35,669,225	<u>\$</u>	<u>\$</u>

There were no transfers between Level 1 and other Levels for the six months ended March 31, 2018 or for the year ended September 30, 2017.

The Trustee values the gold held by the Trust on the basis of the price of an ounce of gold as determined by the ICE Benchmark Administration Limited ("IBA"), a benchmark administrator, which provides an independently administered auction process as well as the overall administration and governance for the London Bullion Market Association ("LBMA"). In determining the net asset value ("NAV") of the Trust, the Trustee values the gold held by the Trust on the basis of the price of an ounce of gold determined by the IBA 3:00 PM auction process ("LBMA Gold Price PM"), which is an electronic auction, with the imbalance calculated, and the price adjusted in rounds (45 seconds in duration). The auction runs twice daily at 10:30 AM and 3:00 PM London time. The Trustee determines the NAV of the Trust on each day the NYSE Arca is open for regular trading, at the earlier of the LBMA Gold Price PM for the day or 12:00 PM New York time. If no LBMA Gold Price is made on a particular evaluation day or if the LBMA Gold Price has not been announced by 12:00 PM New York time on a particular evaluation day, the next most recent LBMA Gold Price (AM or PM) is used in the determination of the NAV of the Trust, unless the Trustee, in consultation with the Sponsor, determines that such a price is inappropriate to use as the basis for such determination.

2.3. Custody of Gold

Gold is held by HSBC Bank plc (the "Custodian"), on behalf of the Trust. During the year ended September 30, 2017 and the six month period ended March 31, 2018, no gold was held by a subcustodian.

2.4. Gold Receivable

Gold receivable represents the quantity of gold covered by contractually binding orders for the creation of Shares where the gold has not yet been transferred to the Trust's account. Generally, ownership of the gold is transferred within two business days of the trade date.

(Amounts in 000's of US\$)	Mar-31, 2018	Sep-30, 2017
Gold receivable	\$—	\$—

2.5. Gold Payable

Gold payable represents the quantity of gold covered by contractually binding orders for the redemption of Shares where the gold has not yet been transferred out of the Trust's account. Generally, ownership of the gold is transferred within two business days of the trade date

(Amounts in 000's of US\$)	Mar-31, 2018	Sep-30, 2017
Gold payable	\$—	\$

2.6. Creations and Redemptions of Shares

The Trust creates and redeems Shares from time to time, but only in one or more Baskets (a Basket equals a block of 100,000 Shares). The Trust issues Shares in Baskets to certain authorized participants ("Authorized Participants") on an ongoing basis. The creation and redemption of Baskets is only made in exchange for the delivery to the Trust or the distribution by the Trust of the amount of gold and any cash represented by the Baskets being created or redeemed, the amount of which will be based on the combined net asset value of the number of Shares included in the Baskets being created or redeemed determined on the day the order to create or redeem Baskets is properly received.

As the Shares of the Trust are redeemable in Baskets at the option of the Authorized Participants, the Trust has classified the Shares as Net Assets as of March 31, 2018. Activity in the number of Shares issued and outstanding for the six months ended March 31, 2018 and for the year ended September 30, 2017, are as follows:

(Amounts are in 000's)	Six Months Ended Mar-31, 2018	Year Ended Sep-30, 2017
Activity in Number of Shares Issued and Outstanding:		
Creations	32,200	92,500
Redemptions	(37,900)	(119,400)
Net increase/(decrease) in Number of Shares Issued and		
Outstanding	(5,700)	(26,900)

(Amounts in 000's of US\$)	Six Months Ended Mar-31, 2018	Year Ended Sep-30, 2017
Activity in Value of Shares Issued and Outstanding:		
Creations	\$ 4,003,820	\$ 11,161,181
Redemptions	(4,686,586)	(13,903,151)
Net increase/(decrease) in Value of Shares Issued and		
Outstanding	\$ (682,766)	\$ (2,741,970)

2.7. Revenue Recognition Policy

The Trustee will, at the direction of the Sponsor or in its own discretion, sell the Trust's gold as necessary to pay the Trust's expenses. When selling gold to pay expenses, the Trustee will endeavor to sell the smallest amount of gold needed to pay expenses in order to minimize the Trust's holdings of assets other than gold. Unless otherwise directed by the Sponsor, the Trustee will sell gold to the Custodian at the next LBMA Gold Price PM following the sale order. A gain or loss is recognized based on the difference between the selling price and the average cost of the gold sold, and such amounts are reported as net realized gain/(loss) from investment in gold sold to pay expenses on the Statement of Operations.

The Trust's net realized and change in unrealized gain/(loss) on investment in gold for the six month period ended March 31, 2018 of \$1,096,754 is made up of a realized gain of \$2,508 from the sale of gold to pay expenses, a realized gain of \$187,077 from gold distributed for the redemption of Shares, and a change in unrealized appreciation of \$907,169 on investment in gold.

The Trust's net realized and change in unrealized gain/(loss) on investment in gold for the six month period ended March 31, 2017 of (\$2,640,593) is made up of a realized loss of (\$830) from the sale of gold to pay expenses, a realized loss of (\$277,748) from gold distributed for the redemption of shares, and a change in unrealized depreciation of (\$2,362,015) on investment in gold.

2.8. Income Taxes

The Trust identifies its major tax jurisdiction as the United States. The Trust is classified as a "grantor trust" for U.S. federal income tax purposes. As a result, the Trust itself will not be subject to U.S. federal income tax. Instead, the Trust's income and expenses will "flow through" to the Shareholders, and the Trustee will report the Trust's proceeds, income, deductions, gains, and losses to the Internal Revenue Service on that basis. The Sponsor of the Trust has evaluated whether or not there are uncertain tax positions that require financial statement recognition and has determined that no reserves for uncertain tax positions are required as of March 31, 2018 or September 30, 2017.

The Sponsor evaluates tax positions taken or expected to be taken in the course of preparing the Trust's tax returns to determine whether the tax positions are "more-likely-than-not" to be sustained by the applicable tax authority. Tax positions not deemed to meet that threshold would be recorded as an expense in the current year. The Trust is required to analyze all open tax years. Open tax years are those years that are open for examination by the relevant income taxing authority. As of March 31, 2018, the 2017, 2016 and 2015 tax years remain open for examination. There are no examinations in progress at period end.

3. Related Parties – Sponsor and Trustee

The Trust's only recurring fixed expense is the Sponsor's fee which accrues daily at an annual rate equal to 0.40% of the daily NAV, in exchange for the Sponsor assuming the responsibility to pay all ordinary fees and expenses of the Trust.

Affiliates of the Trustee may from time to time act as Authorized Participants or purchase or sell gold or Shares for their own account, as agent for their customers and for accounts over which they exercise investment discretion.

4. Concentration of Risk

The Trust's sole business activity is the investment of gold. Several factors could affect the price of gold: (i) global supply and demand, which is influenced by such factors as gold's uses in jewelry, technology and industrial applications, purchases made by investors in the form of bars, coins and other gold products, forward selling by gold producers, purchases made by gold producers to unwind gold hedge positions, central bank purchases and sales, and production and cost levels in major gold-producing countries such as China, Australia, South Africa and the United States; (ii) investors' expectations with respect to the rate of inflation; (iii) currency exchange rates; (iv) interest rates; (v) investment and trading activities of hedge funds and commodity funds; (vi) other economic variables such as income growth, economic output, and monetary policies; and (vii) global or regional political, economic or financial events and situations, especially those that are unexpected in nature. In addition, while gold is used to preserve wealth by investors around the world, there is no assurance that gold will maintain its long-term value in terms of purchasing power in the future. In the event that the price of gold declines, the Sponsor expects the value of an investment in the Shares to decline proportionately. Each of these events could have a material effect on the Trust's financial position and results of operations.

5. Indemnification

The Sponsor, and its shareholders, members, directors, officers, employees, affiliates and subsidiaries, are indemnified by the Trust and held harmless against certain losses, liabilities or expenses incurred in the performance of their duties under the Trust Indenture without gross negligence, bad faith, willful misconduct, willful malfeasance or reckless disregard of the indemnified party's obligations and duties under the Trust Indenture. Such indemnity includes payment by the Trust of the costs and expenses incurred in defending against any claim or liability under the Trust Indenture. Under the Trust Indenture, the Sponsor may be able to seek indemnification by the Trust for payments it makes in connection with the Sponsor's activities under the Trust Indenture to the extent its conduct does not disqualify it from receiving such indemnification under the terms of the Trust Indenture. The Sponsor is also indemnified by the Trust and held harmless against any loss, liability or expense arising under the procedures for the creation and redemption of Baskets and for the delivery of gold and any cash required for creations and redemptions insofar as such loss, liability or expense arises from any untrue statement or alleged untrue statement of a material fact contained in any written statement provided to the Sponsor by the Trustee. Any amounts payable to the Sponsor are secured by a lien on the Trust's assets.

The Sponsor has agreed to indemnify certain parties against certain liabilities and to contribute to payments that such parties may be required to make in respect of those liabilities. The Trustee has agreed to reimburse such parties, solely from and to the extent of the Trust's assets, for indemnification and contribution amounts due from the Sponsor in respect of such liabilities to the extent the Sponsor has not paid such amounts when due. The Sponsor has agreed that, to the extent the Trustee pays any amount in respect of the reimbursement obligations described in the preceding sentence, the Trustee, for the benefit of the Trust, will be subrogated to and will succeed to the rights of the party so reimbursed against the Sponsor.

6. Financial Highlights

The Trust is presenting the following financial highlights related to investment performance and operations of a Share outstanding for the three and six month period ended March 31, 2018 and 2017, respectively. The total return at net asset value is based on the change in net asset value of a Share during the period and the total return at market value is based on the change in market value of a Share on the NYSE Arca during the period. An individual investor's return and ratios may vary based on the timing of capital transactions.

	Three Months Ended Mar-31, 2018	Three Months Ended Mar-31, 2017	Six Months Ended Mar-31, 2018	Six Months Ended Mar-31, 2017
Net Asset Value				
Net asset value per Share, beginning of period	\$123.05	\$110.45	\$121.91	\$126.15
Net investment income/(loss)	(0.12)	(0.11)	(0.25)	(0.23)
Net Realized and Change in Unrealized Gain (Loss)	2.60	8.17	3.87	(7.41)
Net Income/(Loss)	2.48	8.06	3.62	(7.64)
Net asset value per Share, end of period	\$125.53	\$118.51	\$125.53	\$118.51
Market value per Share, beginning of period	\$123.65	\$109.61	\$121.58	\$125.64
Market value per Share, end of period	\$125.79	\$118.72	\$125.79	\$118.72
Ratio to average net assets				
Net Investment Loss ⁽¹⁾	(0.40)%	(0.40)%	(0.40)%	(0.40)%
Gross Expenses ⁽¹⁾	0.40%	0.40%	0.40%	0.40%
Net Expenses ⁽¹⁾	0.40%	0.40%	0.40%	0.40%
Total Return, at net asset value ⁽²⁾	2.02%	7.30%	2.97%	(6.06)%
Total Return, at market value ⁽²⁾	1.73%	8.31%	3.46%	(5.51)%

(1) Percentages are annualized.

(2) Percentages are not annualized.

Item 2. Management's Discussion and Analysis of Financial Condition and Results of Operations

This information should be read in conjunction with the financial statements and notes included in Item 1 of Part I of this Quarterly Report. The discussion and analysis which follows may contain trend analysis and other forward-looking statements within the meaning of Section 21E of the Securities Exchange Act of 1934 which reflect our current views with respect to future events and financial results. Words such as "anticipate," "expect," "intend," "plan," "believe," "seek," "outlook" and "estimate" as well as similar words and phrases signify forward-looking statements. SPDR[®] Gold Trust's forward-looking statements are not guarantees of future results and conditions and important factors, risks and uncertainties may cause our actual results to differ materially from those expressed in our forward-looking statements.

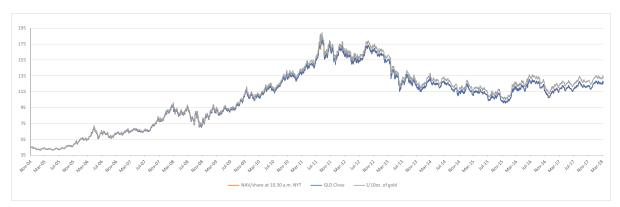
Trust Overview

SPDR[®] Gold Trust is an investment trust that was formed on November 12, 2004 ("Date of Inception"). The Trust issues baskets of Shares, or Baskets, in exchange for deposits of gold and distributes gold in connection with the redemption of Baskets. The investment objective of the Trust is for the Shares to reflect the performance of the price of gold bullion, less the expenses of the Trust's operations. The Shares are designed to provide investors with a cost effective and convenient way to invest in gold.

Gold is held by HSBC Bank plc (the "Custodian") on behalf of the Trust.

As of the date of this quarterly report, Credit Suisse Securities (USA) LLC, Goldman, Sachs & Co., Goldman Sachs Execution & Clearing, L.P., HSBC Securities (USA) Inc., J.P. Morgan Securities LLC, Merrill Lynch Professional Clearing Corp., Morgan Stanley & Co. LLC, RBC Capital Markets LLC, Scotia Capital (USA) Inc., UBS Securities LLC, and Virtu Financial BD LLC are the only Authorized Participants. An updated list of Authorized Participants can be obtained from the Trustee or the Sponsor.

Investing in the Shares does not insulate the investor from certain risks, including price volatility. The following chart illustrates the movement in the price of the Shares and NAV of the Shares against the corresponding gold price (per 1/10 of an oz. of gold) since the day the Shares first began trading on the NYSE:



Share price & NAV v. gold price - November 18, 2004 to March 31, 2018

The divergence of the price of the Shares and NAV of the Shares from the gold price over time reflects the cumulative effect of the Trust expenses that arise if an investment had been held since inception.

Critical Accounting Policy

Valuation of Gold, Definition of NAV

The Trustee values the gold held by the Trust and determines the NAV of the Trust as of the LBMA Gold Price PM on each day that the NYSE Arca is open for regular trading unless there is no LBMA Gold Price on such day or the LBMA Gold Price has not been announced by 12:00 PM New York time on such day or the Valuation Time.

At the Valuation Time, the Trustee values the Trust's gold on the basis of that day's LBMA Gold Price PM or, if no LBMA Gold Price PM is made on such day or has not been announced by the Valuation Time, the next most recent LBMA Gold Price (AM or PM) determined prior to the Valuation Time will be used, unless the Trustee, in consultation with the Sponsor, determines that such price is inappropriate as a basis for valuation. In the event the Trustee and the Sponsor determine that the LBMA Gold Price PM or last prior LBMA Gold Price (AM or PM) is not an appropriate basis for valuation of the Trust's gold, they will identify an alternative basis for such valuation to be employed by the Trustee. While we believe that the LBMA Gold Price is an appropriate indicator of the value of gold, there are other indicators that are available that could be different than the LBMA Gold Price. The use of such an alternative indicator could result in materially different fair value pricing of the gold in the Trust which could result in different market adjustments or redemption value adjustments of our outstanding redeemable Shares.

Once the value of the gold has been determined, the Trustee subtracts all estimated accrued sponsor fees, expenses and other liabilities of the Trust from the total value of the gold and all other assets of the Trust. The resulting figure is the NAV of the Trust. The Trustee determines the NAV per Share by dividing the NAV of the Trust by the number of Shares outstanding as of the close of trading on NYSE Arca.

Results of Operations

In the three months ended March 31, 2018, an additional 23,100,000 Shares (231 Baskets) were created in exchange for 2,191,366 ounces of gold, 19,900,000 Shares (199 Baskets) were redeemed in exchange for 1,887,968 ounces of gold, and 26,183 ounces of gold were sold to pay expenses.

At March 31, 2018, the Custodian held 27,203,556 ounces of gold on behalf of the Trust in its vault, 100% of which is allocated gold in the form of London Good Delivery gold bars with a market value of 36,013,427,615 (cost — 334,157,979,092). Subcustodians did not hold any gold in their vaults on behalf of the Trust.

At September 30, 2017, the Custodian held 27,799,256 ounces of gold on behalf of the Trust, 100% of which is allocated gold in the form of London Good Delivery gold bars with a market value of \$35,669,225,374 (cost — \$34,720,945,067). Subcustodians did not hold any gold in their vaults on behalf of the Trust.

On March 1, 2018, Inspectorate International Limited, or Inspectorate, concluded the annual random sample count of the Trust's gold bullion held by the Custodian. The sample count was based on the Trust's inventory of gold as of February 9, 2018. Inspectorate reported that there were no anomalies identified within the Trust's gold holdings as of such date. The results can be found on www.spdrgoldshares.com.

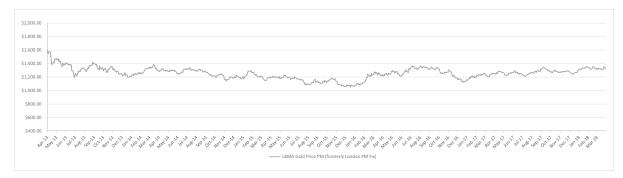
Cash Resources and Liquidity

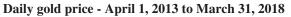
At March 31, 2018, the Trust did not have any cash balances. When selling gold to pay expenses, the Trustee endeavors to sell the exact amount of gold needed to pay expenses in order to minimize the Trust's holdings of assets other than gold. As a consequence, we expect that the Trust will not record any net cash flow from its operations and that its cash balance will be zero at the end of each reporting period.

Analysis of Movements in the Price of Gold

As movements in the price of gold are expected to directly affect the price of the Trust's Shares, investors should understand what the recent movements in the price of gold have been. Investors, however, should also be aware that past movements in the gold price are not indicators of future movements. This section identifies recent trends in the movements of the gold price.

The following chart provides historical background on the price of gold. The chart illustrates movements in the price of gold in US dollars per ounce over the period from April 1, 2013 to March 31, 2018, and is based on the LBMA Gold Price PM when available since March 20, 2015 and previously the London PM Fix.





The average, high, low and end-of-period gold prices for the three and twelve month periods over the prior three years and for the period from the Date of Inception through March 31, 2018, based on the LBMA Gold Price PM (formerly the London PM Fix), were:

T

Period	Average	High	Date	Low	Date	End of period	Last business day ⁽¹⁾	
Three months to June 30, 2015	\$1,192.19	\$1,225.00	May 14, 2015	\$1,164.60	Jun 05, 2015	\$1,171.00	Jun 30, 2015	
Three months to September 30, 2015	\$1,123.87	\$1,168.00	Jul 01, 2015	\$1,080.80	Jul 24, 2015	\$1,114.00	Sep 30, 2015	
Three months to December 31, 2015	\$1,105.29	\$1,184.25	Oct 15, 2015	\$1,049.40	Dec 17, 2015	\$1,062.25	Dec 31, 2015 ⁽²⁾	
Three months to March 31, 2016	\$1,184.30	\$1,277.50	Mar 04, 2016	\$1,077.00	Jan 05, 2016	\$1,237.00	Mar 31, 2016	
Three months to June 30, 2016	\$1,260.03	\$1,324.55	Jun 27, 2016	\$1,212.10	May 31, 2016	\$1,320.75	Jun 30, 2016	
Three months to September 30, 2016	\$1,323.40	\$1,366.25	Jul 06, 2016	\$1,308.35	Sep 16, 2016	\$1,322.50	Sep 30, 2016	
Three months to December 31, 2016	\$1,218.75	\$1,313.30	Oct 03, 2016	\$1,125.70	Dec 20, 2016	\$1,159.10	Dec 30, 2016 ⁽²⁾	
Three months to March 31, 2017	\$1,219.47	\$1,257.55	Mar 27, 2017	\$1,151.00	Jan 03, 2017	\$1,244.85	Mar 31, 2017	
Three months to June 30, 2017	\$1,256.59	\$1,293.50	Jun 06, 2017	\$1,220.40	May 09, 2017	\$1,242.25	Jun 30, 2017	
Three months to September 30, 2017	\$1,277.91	\$1,346.25	Sep 08, 2017	\$1,211.05	Jul 11, 2017	\$1,283.10	Sep 29, 2017	
Three months to December 31, 2017	\$1,275.42	\$1,303.30	Oct 16, 2017	\$1,240.90	Dec 12, 2017	\$1,296.50	Dec 29, 2017 ⁽²⁾	
Three months to March 31, 2018	\$1,329.29	\$ 1354.95	Jan 25, 2018	\$1,307.75	Mar 1, 2018	\$1,323.85	Mar 29, 2018	
Twelve months ended March 31, 2016	\$1,150.86	\$1,277.50	Mar 04, 2016	\$1,049.40	Dec 17, 2015	\$1,237.00	Mar 31, 2016	
Twelve months ended March 31, 2017	\$1,258.63	\$1,366.25	Jul 06, 2016	\$1,125.70	Dec 20, 2016	\$1,244.85	Mar 31, 2017	
Twelve months ended March 31, 2018	\$1,285.08	\$1,354.95	Jan 25, 2018	\$1,211.05	Jul 11, 2017	\$1,323.85	Mar 29, 2018	
November 12, 2004 to March 31, 2018	\$1,105.20	\$1,895.00	Sep 05, 2011	\$ 411.10	Feb 08, 2005	\$1,323.85	Mar 29, 2018	

(1) The end of period gold price is the LBMA Gold Price PM on the last business day of the period. This is in accordance with the Trust Indenture and the basis used for calculating the Net Asset Value of the Trust.

(2) There was no LBMA Gold Price PM on the last business day of December 2017, 2016 or 2015. The LBMA Gold Price AM on the last business day of December 2017, 2016 and 2015 was \$1,296.50, \$1,159.10 and \$1,062.25, respectively. The Net Asset Value of the Trust on December 31, 2017, 2016 and 2015 was calculated using the LBMA Gold Price AM, in accordance with the Trust Indenture.

Item 3. Quantitative and Qualitative Disclosures About Market Risk

The Trust Indenture does not authorize the Trustee to borrow for payment of the Trust's ordinary expenses. The Trust does not engage in transactions in foreign currencies which could expose the Trust or holders of Shares to any foreign currency related market risk. The Trust does not invest in any derivative financial instruments or long-term debt instruments.

Item 4. Controls and Procedures

The duly authorized officers of the Sponsor, performing functions equivalent to those a principal executive officer and principal financial officer of the Trust would perform if the Trust had any officers, have evaluated the effectiveness of the Trust's disclosure controls and procedures, and have concluded that the disclosure controls and procedures of the Trust were effective as of the end of the period covered by this report. Such disclosure controls and procedures are designed to provide reasonable assurance that information required to be disclosed in the reports that the Trust files or submits under the Securities Exchange Act of 1934, as amended, are recorded, processed, summarized and reported, within the time period specified in the applicable rules and forms, and that such information is accumulated and communicated to the duly authorized officers of the Sponsor performing functions equivalent to those a principal executive officer and principal financial officer of the Trust would perform if the Trust had any officers, and to the Audit Committee of the Sponsor, as appropriate, to allow timely decisions regarding required disclosure.

Internal control over financial reporting. There has been no change in the internal control over financial reporting that occurred during our most recent fiscal quarter that has materially affected, or is reasonably likely to materially affect, the Trust's internal control over financial reporting.

PART II - OTHER INFORMATION:

Item 1. Legal Proceedings

Not applicable.

Item 1A. Risk Factors

You should carefully consider the factors discussed in Part I, Item 1A. "Risk Factors" in our Annual Report on Form 10-K for the year ended September 30, 2017, which could materially affect our business, financial condition or future results. There have been no material changes in our risk factors from those disclosed in our 2017 Annual Report on Form 10-K, except for the following:

The Trust relies on the information and technology systems of the Trustee, the Custodian, the Marketing Agent and, to a lesser degree, the Sponsor, which could be adversely affected by information systems interruptions, cybersecurity attacks or other disruptions which could have a material adverse effect on our record keeping and operations.

The Custodian, the Trustee and the Marketing Agent depend upon information technology infrastructure, including network, hardware and software systems to conduct their business as it relates to the Trust. A cybersecurity incident, or a failure to protect their computer systems, networks and information against cybersecurity threats, could result in a loss of information and adversely impact their ability to conduct their business, including their business on behalf of the Trust. Despite implementation of network and other cybersecurity measures, their security measures may not be adequate to protect against all cybersecurity threats.

The risks described above and in our Annual Report on Form 10-K are not the only risks facing the Trust. Additional risks and uncertainties not currently known to us or that we currently deem to be immaterial also may materially adversely affect our business, financial condition and/or operating results.

Item 2. Unregistered Sales of Equity Securities and Use of Proceeds

- a) None.
- b) Not applicable.
- c) As of the date of the formation of the Trust on November 12, 2004, the NAV of the Trust, which represents the value of the gold deposited in the Trust, was \$13,081,500, and the NAV per Share was \$43.60. Since formation and through March 31, 2018, 13,087 Baskets (1,308,700,000 Shares) have been created and 10,219 Baskets (1,021,900,000 Shares) have been redeemed.

Period	Total Number of Shares Redeemed	Average Ounces of Gold Per Share
01/01/18 to 01/31/18	6,500,000	.09489
02/01/18 to 02/28/18	10,200,000	.09487
03/01/18 to 03/31/18	3,200,000	.09482
Total	19,900,000	.09486

Item 3. Defaults Upon Senior Securities

None.

Item 4. <u>Mine Safety Disclosures.</u>

None.

Item 5. Other Information

None.

Item 6. Exhibits

The exhibits listed on the accompanying Exhibit Index, and such Exhibit Index, are filed or incorporated by reference as a part of this report.

EXHIBIT INDEX

Pursuant to Item 601 of Regulation S-K

Exhibit No.	Description of Exhibit
31.1	Certification of Principal Executive Officer pursuant to Rule 13a-14(a) and 15d-14(a) under the Securities Exchange Act of 1934, as amended, with respect to the Trust's Quarterly Report on Form 10-Q for the quarter ended March 31, 2018.
31.2	Certification of Principal Financial Officer pursuant to Rule 13a-14(a) and 15d-14(a) under the Securities Exchange Act of 1934, as amended, with respect to the Trust's Quarterly Report on Form 10-Q for the quarter ended March 31, 2018.
32.1	Certification of Principal Executive Officer pursuant to Section 906 of the Sarbanes-Oxley Act of 2002, with respect to the Trust's Quarterly Report on Form 10-Q for the quarter ended March 31, 2018.
32.2	Certification of Principal Financial Officer pursuant to Section 906 of the Sarbanes-Oxley Act of 2002, with respect to the Trust's Quarterly Report on Form 10-Q for the quarter ended March 31, 2018.
101.INS*	XBRL Instance Document
101.SCH*	XBRL Taxonomy Extension Schema Document
101.CAL*	XBRL Taxonomy Extension Calculation Linkbase Document
101.LAB*	XBRL Taxonomy Extension Label Linkbase Document
101.PRE*	XBRL Taxonomy Extension Presentation Linkbase Document
101.DEF*	XBRL Taxonomy Extension Definition Linkbase Document
* Durquont to	Pule 406T of Pagulation S.T. these interactive data files are deemed not filed or part of a

^{*} Pursuant to Rule 406T of Regulation S-T, these interactive data files are deemed not filed or part of a registration statement or prospectus for purposes of Sections 11 or 12 of the Securities Act of 1933, as amended, are deemed not filed for the purposes of Section 18 of the Securities and Exchange Act of 1934, as amended, and otherwise are not subject to liability under those sections.

SIGNATURES

Pursuant to the requirements of the Securities Exchange Act of 1934, the registrant has duly caused this report to be signed on its behalf by the undersigned in the capacities* indicated thereunto duly authorized.

WORLD GOLD TRUST SERVICES, LLC Sponsor of the SPDR® Gold Trust (Registrant)

/s/ Joseph R. Cavatoni

Joseph R. Cavatoni Principal Executive Officer

/s/ Laura S. Melman

Laura S. Melman Chief Financial Officer and Treasurer (Principal Financial Officer)

Date: May 2, 2018

* The Registrant is a trust and the persons are signing in their capacities as officers of World Gold Trust Services, LLC, the Sponsor of the Registrant.

CERTIFICATION OF PRINCIPAL EXECUTIVE OFFICER PURSUANT TO RULE 13a-14(a) AND 15d-14(a) UNDER THE SECURITIES EXCHANGE ACT OF 1934, AS AMENDED

I, Joseph R. Cavatoni, certify that:

- 1. I have reviewed this quarterly report on Form 10-Q of the SPDR[®] Gold Trust ("Trust");
- 2. Based on my knowledge, this report does not contain any untrue statement of a material fact or omit to state a material fact necessary to make the statements made, in light of the circumstances under which such statements were made, not misleading with respect to the period covered by this report;
- 3. Based on my knowledge, the financial statements, and other financial information included in this report, fairly present in all material respects the financial condition, results of operations and cash flows of the registrant as of, and for, the periods presented in this report;
- 4. I am responsible for establishing and maintaining disclosure controls and procedures (as defined in Exchange Act Rules 13a-15(e) and 15d-15(e)) and internal control over financial reporting (as defined in Exchange Act Rules 13a-15(f) and 15d-15(f)) for the registrant and have:

a. Designed such disclosure controls and procedures, or caused such disclosure controls and procedures to be designed under our supervision, to ensure that material information relating to the registrant, including its consolidated subsidiaries, is made known to us by others within those entities, particularly during the period in which this report is being prepared;

b. Designed such internal control over financial reporting, or caused such internal control over financial reporting to be designed under our supervision, to provide reasonable assurance regarding the reliability of financial reporting and the preparation of financial statements for external purposes in accordance with generally accepted accounting principles;

c. Evaluated the effectiveness of the registrant's disclosure controls and procedures and presented in this report our conclusions about the effectiveness of the disclosure controls and procedures, as of the end of the period covered by this report based on such evaluation; and

d. Disclosed in this report any change in the registrant's internal control over financial reporting that occurred during the registrant's most recent fiscal quarter (the registrant's fourth fiscal quarter in the case of an annual report) that has materially affected, or is reasonably likely to materially affect, the registrant's internal control over financial reporting; and

5. I have disclosed, based on my most recent evaluation of internal control over financial reporting, to the auditors of the World Gold Council and of World Gold Trust Services, LLC and the audit committee of the board of directors of World Gold Trust Services, LLC (or persons performing the equivalent functions):

a. All significant deficiencies and material weaknesses in the design or operation of internal control over financial reporting which are reasonably likely to adversely affect the registrant's ability to record, process, summarize and report financial information; and

b. Any fraud, whether or not material, that involves persons who have a significant role in the registrant's internal control over financial reporting.

Date: May 2, 2018

/s/ Joseph R. Cavatoni*

Joseph R. Cavatoni** Principal Executive Officer

- * The originally executed copy of this Certification will be maintained at the Sponsor's offices and will be made available for inspection upon request.
- ** The Registrant is a trust and Mr. Cavatoni is signing in his capacity as Principal Executive Officer of World Gold Trust Services, LLC, the Sponsor of the Registrant.

CERTIFICATION OF PRINCIPAL FINANCIAL OFFICER PURSUANT TO RULE 13a-14(a) AND 15d-14(a) UNDER THE SECURITIES EXCHANGE ACT OF 1934, AS AMENDED

I, Laura S. Melman, certify that:

- 1. I have reviewed this quarterly report on Form 10-Q of the SPDR[®] Gold Trust ("Trust");
- 2. Based on my knowledge, this report does not contain any untrue statement of a material fact or omit to state a material fact necessary to make the statements made, in light of the circumstances under which such statements were made, not misleading with respect to the period covered by this report;
- 3. Based on my knowledge, the financial statements, and other financial information included in this report, fairly present in all material respects the financial condition, results of operations and cash flows of the registrant as of, and for, the periods presented in this report;
- 4. I am responsible for establishing and maintaining disclosure controls and procedures (as defined in Exchange Act Rules 13a-15(e) and 15d-15(e)) and internal control over financial reporting (as defined in Exchange Act Rules 13a-15(f) and 15d-15(f)) for the registrant and have:

a. Designed such disclosure controls and procedures, or caused such disclosure controls and procedures to be designed under our supervision, to ensure that material information relating to the registrant, including its consolidated subsidiaries, is made known to us by others within those entities, particularly during the period in which this report is being prepared;

b. Designed such internal control over financial reporting, or caused such internal control over financial reporting to be designed under our supervision, to provide reasonable assurance regarding the reliability of financial reporting and the preparation of financial statements for external purposes in accordance with generally accepted accounting principles;

c. Evaluated the effectiveness of the registrant's disclosure controls and procedures and presented in this report our conclusions about the effectiveness of the disclosure controls and procedures, as of the end of the period covered by this report based on such evaluation; and

d. Disclosed in this report any change in the registrant's internal control over financial reporting that occurred during the registrant's most recent fiscal quarter (the registrant's fourth fiscal quarter in the case of an annual report) that has materially affected, or is reasonably likely to materially affect, the registrant's internal control over financial reporting; and

5. I have disclosed, based on my most recent evaluation of internal control over financial reporting, to the auditors of the World Gold Council and of World Gold Trust Services, LLC and the audit committee of the board of directors of World Gold Trust Services, LLC (or persons performing the equivalent functions):

a. All significant deficiencies and material weaknesses in the design or operation of internal control over financial reporting which are reasonably likely to adversely affect the registrant's ability to record, process, summarize and report financial information; and

b. Any fraud, whether or not material, that involves persons who have a significant role in the registrant's internal control over financial reporting.

Date: May 2, 2018

/s/ Laura S. Melman*

Laura S. Melman^{**} Chief Financial Officer and Treasurer (Principal Financial Officer)

- * The originally executed copy of this Certification will be maintained at the Sponsor's offices and will be made available for inspection upon request.
- ** The Registrant is a trust and Ms. Melman is signing in her capacity as Chief Financial Officer of World Gold Trust Services, LLC, the Sponsor of the Registrant.

CERTIFICATION PURSUANT TO 18 U.S.C. SECTION 1350 AS ADOPTED PURSUANT TO SECTION 906 OF THE SARBANES-OXLEY ACT OF 2002

In connection with the Quarterly Report of SPDR[®] Gold Trust (the "Trust") on Form 10-Q for the period ending March 31, 2018 as filed with the Securities and Exchange Commission on the date hereof (the "Report"), I, Joseph R. Cavatoni, principal executive officer of World Gold Trust Services, LLC, the Sponsor of the Trust, certify, pursuant to 18 U.S.C. § 1350, as adopted pursuant to § 906 of the Sarbanes-Oxley Act of 2002, that:

(1) The Report fully complies with the requirements of section 13(a) or 15(d) of the Securities Exchange Act of 1934; and

(2) The information contained in the Report fairly presents, in all material respects, the financial condition and result of operations of the Trust.

/s/ Joseph R. Cavatoni*

Joseph R. Cavatoni** Principal Executive Officer May 2, 2018

- * The originally executed copy of this Certification will be maintained at the Sponsor's offices and will be made available for inspection upon request.
- ** The Registrant is a trust and Mr. Cavatoni is signing in his capacity as Principal Executive Officer of World Gold Trust Services, LLC, the sponsor of the Trust.

CERTIFICATION PURSUANT TO 18 U.S.C. SECTION 1350 AS ADOPTED PURSUANT TO SECTION 906 OF THE SARBANES-OXLEY ACT OF 2002

In connection with the Quarterly Report of SPDR[®] Gold Trust (the "Trust") on Form 10-Q for the period ending March 31, 2018 as filed with the Securities and Exchange Commission on the date hereof (the "Report"), I, Laura S. Melman, chief financial officer and treasurer of World Gold Trust Services, LLC, the sponsor of the Trust, certify, pursuant to 18 U.S.C. § 1350, as adopted pursuant to § 906 of the Sarbanes-Oxley Act of 2002, that:

(1) The Report fully complies with the requirements of section 13(a) or 15(d) of the Securities Exchange Act of 1934; and

(2) The information contained in the Report fairly presents, in all material respects, the financial condition and result of operations of the Trust.

/s/ Laura S. Melman*

Laura S. Melman** Chief Financial Officer and Treasurer (Principal Financial Officer) May 2, 2018

- * The originally executed copy of this Certification will be maintained at the Sponsor's offices and will be made available for inspection upon request.
- ** The Registrant is a trust and Ms. Melman is signing in her capacity as Chief Financial Officer and Treasurer of World Gold Trust Services, LLC, the sponsor of the Trust.